Idol 2.0 Instruction

Idol 2.0 is a remote duplicator which can copy most of rolling code and fixed code remote from 300mhz-868mhz. Can store 4 different frequency fixed or rolling code in 4 different buttons. It can even re-generate a new remote. (Table 2.0 for detailed reference)

Technical data:

Frequency: 300mhz-868mhz

Working voltage: 3V or 12V optional Voltage: 2.4V-3.3V or 7-12V optional

Working current:24mA ± 2mA

Static current:0.4uA \pm 2uA or 1.4uA \pm 2Ua optional

Working range: 50-90m in the open area

Copy fixed and rolling code remote:

Please kindly note that all the brands in the table 3.0 can be copied by IDOL

Step1: Press together 2nd button and 3rd button for 3 seconds, the LED will be on then go off (about 1 second) till LED will be on again, release the buttons. Which means it's entering into learning mode. Please see fig 1.

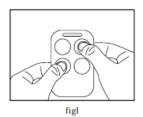
Step2: Press 1st button once. Please see fig 2.

Step3: Place the original remote in front of Idol, about 2-3cm distance. Please see fig 3.

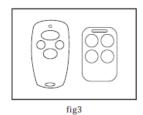
Step4: Keep pressing any button of original remote till the Idol LED blink. It means the code has been successfully stored.

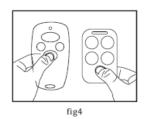
Please see fig 4

Please repeat the above steps for the 2nd,3rd,4th buttons of Idol.









Attention: BFT, FAAC 433-868 SLH ,KINGGATES, has different operation as bellowing: BFT

Step1: Press 2nd button and 3rd button at the same time(about 3 seconds), the LED will be on then go off (about 1 second) till LED will be on again, release the buttons. Which means it's entering into learning mode. Please see fig1.

Step2: Press 1st button once. Please see fig2.

Step3: Place BFT remote in front of Idol, about 2-3cm distance. Press any BFT button you want to copy (1-3cm distance from Idol) till Idol LED light on, release the buttons. Please see fig3

Step4: Keep pressing the 1st and 2nd button of BFT at the same time (or the rear button), till Idol LED blink, release the buttons. The above successfully copied.

Please repeat the above steps for the 2nd,3rd,4th buttons of Idol.









FAAC 433-868 SLH (The original FAAC remote must be MASTER remote)

Attention: verify the programming remote control is a MASTER.

Pressing whatever button, the LED has to emit a double flash rather than to switch on as a fixed light.

Step1: Press together Idol's button 2 and 3 for 3 seconds, the LED will be on then go off (about 1 second) till LED will be on again, release the buttons. Which means it's entering into learning mode. Please see fig1.

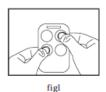
Step2: Press 1st button once. Please see fig2

Step3: Place FAAC remote in front of Idol, about 2-3cm distance. Press any FAAC button you want to copy till Idol LED light.
Please fig 3

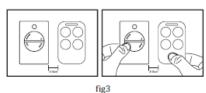
Sept4: Press 1st and 2nd button at FAAC for 2 seconds, till FAAC remote flashes, release the buttons. Then press any button at FAAC till Idol's LED blink. It means you copy successfully.

Please repeat the above steps for the 2nd, 3rd, 4th buttons of Idol.

Notification: For **GENIUS** remote, the best distance for copying is 4-7cm.









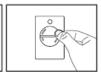


fig4

Kinggates

Step1: Long press 3rd button, then press 2nd button five times. Idol LED will short flashes. Please see fig1.

Step2: Place Motroline/Kinggates remote in front of Idol, about 2-3cm distance. Press any original button you want to copy (1-3cm distance from Idol) till Idol LED short flashes, release the buttons. Please see fig2

Step3: Press the IDOL 1st button once time, LED keep on. It's meaning learning code successfully .Please see fig3 Please repeat the above steps for the 2nd,3rd,4th buttons of Idol.





List 2



Remotely program function:

Please kindly note that all the brands in the table 1.0 can be program into original receiver

Get close to the receiver and press together Idol buttons 1 and 3 for 3 seconds, the LED will be on then go off (about 1 second) till LED will be on again, release the buttons. Which means it's entering into remotely program mode. Then press any Idol's button that you already copied once, to indicate that remotely program procedure has started. After 8 seconds, wait the activation of the receiver (gate opening, lights starting, etc..) The remote control has been memorized.

Attention: If the receiver doesn't work, the "remote program function" maybe disarmed, if so please operate it manually. Please kindly note that fixed code remote after copying, Idol can act as the original remote and do not need to program with receiver.

Table 1.0

List 1

ALLMATIC	KING GATES	
B.RO OVER, B.RO 2WN, TECH3, MINIPASS, BRO.STAR	STYLO 4	
APRIMATIC	MHOUSE	
TR2/4, TM4	TX4, TX3, GTX4	
BENINCA	NICE	
TO.GO2 /4 VW, TO.GO2/4 QV, IO, T2/4 VW	SMILO2/4, FLO1/2/4R-S,VERY VR,	
BFT	FLO1R-S,FLO2R-S.FLO4R-S,FLO1RE/FLO2RE/FLO4RE	
MITTO 2/4M, MITTO 2/4A, MITTO RCB02/04, GHIBLI, KLEIO, TRC2/	NOVOTECNICA	
4, RB4 MURALE	BIXL2	
CARDIN	0&0	
S449 TRQ449100/TRQ449200/ TRQ449300/TRQ449400,	TWIN,TX2/TX4(NEO),T.COM R4-2/T.COMR4-4,T.COM	
TXQ449200/TXQ449300/ TXQ449400, S486:TRQ486200/	R8-2/T.COM R8-4	
TRQ486400, TXQ486200/ TXQ486400	TAU	
DITEC	250 SLIM RP,250 T4 RP	
GOL4, BIXLP2/2 RED, BIXLG4	VDS	
FAAC	TRQ, ECO-R	
XT4 433 RC, TE4433H	V2	

FADINI PHOENIX 433-868, TXC, TSC, TRC, HANDY JUBI SMALL, JUBI-2, JUBI-4 **PUJOL GENIUS** VARIO, MARTE BRAVO TE4433H, ECHO **ADYX GIBIDI** BRAVO, TE4433H, TE4433H BLUE AU1680 WOOD, GIBIDI AU1610/1680, AU1810/1600, AU01590 **PRASTEL** AUO3000 DOMINO, DTC 4334 MPSTF2/F4RE, MPSTL-1E/2E/4E, MPSTP2E/2E BLUE, MT4E/2E, BFOR, TRQ4P, TC2E, TRQ2P **SOMFY** TELIS 1/4 RTS

Re-generate function:

If customers buy an Idol remote, but they lost their original remote, they can re-generate an original remote.

Step1: Press together 1st button and 4th button for 3 seconds, the LED will be on then go off (about 1 second) till LED will be on again, release the buttons. Which means it's entering into Re-generate mode. Please see the fig1

Step2: Press buttons to choose the brands as table 2.0. For example, if you choose BFT MITTO brand, press 1st button once, then LED flashes once.

Step3: Confirm the brand. Press 3rd and 4th button at the same time. Till LED blink, release the buttons. Now the Idol remote is functioning a new BFT MITTO remote. Please see fig2.

Note1. If you are using Idol to regenerate a FAAC 4 buttons remote, then re-generate a BFT 2 buttons remote, the in the Idol remote, 1st and 2nd button is BFT code, 3rd and 4th button is FAAC code.

Note2. If you press 1 time, the Idol's LED flashes once; If you press 2 times, the Idol's LED flashes twice and so on.







fig2

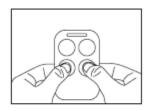


fig3

Table 2.0

Remote	Press 1	Press 2	Press 3 times	Press 4 times	Press 5 times	Press 6 times
	time	times				
1 st	BFT MITTO	BENINCA	NICE SMILO	NICEFLOR-S	Motorline	
button		cupido				
2 nd	FAAC XT4	CAME	DITEC DOL4C	GLIDEROL	SLAVE	
button	433 SLH	TOP-432NA		315		
3 rd	SUPERLIFT	NOVA	V2 PHOENIX2	DOORHAN	KINGGATES	
button				TRANSMITTER		
				4		
4 th	BOSS BHT4	ATA PTX4	SOMMER 4020	ROGER		Merlin 2.0+
button			868MHZ			

Complete copy brands list Table 3.0

BRAND	MODLE NO.	FUNCTION
ADYX	BRAVO.TE4433H,TE4433H BLUE	Need to activate the receiver
ALLMATIC	B.RO OVER, B.RO 2WN, TECH3, MINIPASS, BRO.STAR	Remotely program function
ALUTECH		Need to activate the receiver
APERTO (SOMMER)	TX02-434-2, TX02-868-2 BLUE, 4025 TX02-868-2, 4022 TX02434-2, 4020 TX-03-868-4, 4013 TX03-434-4	Need to activate the receiver
APRIMATIC	TR2/TR4, TM4	Remotely program function

ATA	PTX4 BLUE/PTX 4 PINK	Need to activate the receiver	
BALLAN	FM404B,4013	Need to activate the receiver	
_	TO.GO2 VW/TO.GO4 VW, TO.GO2 QV,		
BENINCA	TO.GO2 VW/TO.GO4 VW, TO.GO2 QV, TO.GO4 QV, IO, T2 VW/TO.GO4 VW, APPLE,	Remotely program function	
	LOT2WCV		
	MITTO 2M/MITTO4M, MITTO 2A/ MITTO 4A,		
BFT	MITTO RCB02/MITTORCB04, GHIBLI, KLEIO,	Remotely program function	
	TRC2/ TRC4, RB4 MURALE		
BOSS	BHT4	Note! Fixed Code	
		Match Receiver directly	
CAME	TAM 432 SA, TOP 432 NA/TOP 434 NA,	Note! Fixed Code	
	TOP 432 SD, TOP 432 EV/TOP 434 EV	Match Receiver directly	
	S449 TRQ449100/TRQ449200/		
CARRIN	TRQ449300/TRQ449400,	B	
CARDIN	TXQ449200/TXQ449300/ TXQ449400,	Remotely program function	
	S486:TRQ486200		
CHAMBERLAIN/LIFTMAS	TRQ486400, TXQ486200/ TXQ486400		
TER/MOTORLIFT MAS	94335E, 4333E, 4335E, 94334E, 4333EML, 4335EML, 84334EML, 4335EML	Need to activate the receiver	
		Note! Fixed Code	
CLEMSA	MUTANCODE.MASTERCODE MV	Match Receiver directly	
DEA	TR2 /4 MIO,GENIE R, TS2/4 MIO 868/ 868	Need to activate the receiver	
DASPI	ZERO 2 RC/ZERO4 RC	Need to activate the receiver	
DITEC	GOL4, BIXLP2/2 RED, BIXLG4	Remotely program function	
DOORHAN	TRANSMITTER 4	Need to activate the receiver	
ECOSTAR	RSE,RSC,RSZ	Need to activate the receiver	
FAAC	XT4 433 RC, TE4433H	Remotely program function	
	XT2/XT4 433 SLH, XT2/XT4 868 SLH, XT2/XT4		
	433 SLH LR,		
FAAC	XT2/XT4 868 SLH LR, T2/T4 433 SLH, T2/ T4	Remotely program function	
	868 SLH,		
	TML2/TML4 433 SLH, TML2/TML4 868 SLH,		
	DL2/DL4 868 SLH.		
FADINI	JUBI SMALL, JUBI-2, JUBI-4	Remotely program function	
GENIE	GITR-3,GIT,GICT390,GIFT390-1,G3T-BX,G1T-B	Need to activate the receiver	
GENIUS	X,GM3T,G1CTD,GIFTD BRAVO TE4433H, ECHO	Remotely program function	
J=11100	JA332 AMIGO 2 868, JA334 AMIGO 4, AMIGOLD	realionary program randition	
GENIUS	2/AMIGOLD 4,	Need to activate the receiver	
	KILO 2/KILO 4 433 JLC, KILO2/KILO4 868 JLC		
	AU1680 WOOD, GIBIDI AU1610, GIBIDI		
	AU1680,		
GIBIDI	AU1810, AU1600,AU01590 AUO3000 DOMINO,	Remotely program function	
	DTC 4334		
GLIDEROL	315MHZ	Need to activate the receiver	
KEY	900TXB - 42R, SUB44, TXB-44R, TXG-44R	Need to activate the receiver	
KING GATES	STYLO 4	Need to activate the receiver	
LABEL	SPYCO	Need to activate the receiver	
LINEAR	MCT-11,ACT-21,ACT-22,STINGRAY	Need to activate the receiver	
- INI - A - I	ACT-31,STING RAY ACT-34B	Need to activate the receiver	

MHOUSE	TX4, TX3, GTX4	Remotely program function		
MERLIN + 2.0	E945M, E943M, E940M, E940M	Need to activate the receiver		
MERLIN/PROLIFT	M230T(PROLIFT),M430R(PROLIFT)	Need to activate the receiver		
MERLIN	M842, M832, M844, C945, C940, C943	Need to activate the receiver		
MOOVO	MT4	Remotely program function		
MOTORLINE		Need to activate the receiver		
MOTORLINE	ONE:ON1/ON2/ON4/ON9,ONE	Treed to delivate the receiver		
NICE	ERA:ON1E/ON2E/ON4E/ON9E,	Remotely program function		
ITIOL	INTI1, INTI2	Remotely program function		
	SMILO2/SMILO4, FLO1R-S, FLO2RS,FLO4R-S,			
NICE	VERY VR, FLO1RE/ FLO2RE/FLO4RE	Remotely program function		
	NOVOTRON			
NOVOFERM	502-504-512MIX43-2,MTR40-2,MCHS43-2,MHS	Need to activate the receiver		
NO VOI EINII	43(2-4),MSHS433(2-4)			
NOVOTECNICA	BIXL2	Need to activate the receiver		
NOVA	517.22	Need to activate the receiver		
	TWIN,TX2/TX4(NEO), T.COM R4-2/TCOM			
0&0	R4-4.T.COM R8-2/T.COM R8-4	Remotely program function		
Peccinin	TX MENBRANA	Need to activate the receiver		
1 COOMMI	MPSTF2/F4RE, MPSTL-1E/2E/4E, MPSTP2E/2E	Treed to delivate the receiver		
PRASTEL	BLUE, MT4E/2E, BFOR, TRQ4P, TC2E, TRQ2P	Remotely program function		
PROEM	ER2C4ACS/ER4C4ACS	Need to activate the receiver		
PUJOL	VARIO, MARTE	Need to activate the receiver		
FUJUL	VAINO, WANTE	Note! Fixed Code		
PROTECO		Match Receiver directly		
		Note! Fixed Code		
RIB	LITHIO	Match Receiver directly		
Rossi		Need to activate the receiver		
	HEAD,SMART DUAL ROLL,SMART-3 ROLLING	11000 10 001110110 110 10001101		
SEA	CODE, COCCINELLA ROLL	Need to activate the receiver		
	BE-HAPPY-RS1, BE-HAPPY-RS2, BE-HAPPY			
	RS3,	Need to activate the receiver		
SEAV	BE-SMART RSX, BE-HAPPY RH1, BE-HAPPY			
	RH2, BE-HAPPY RH3			
SLAVE	,	Need to activate the receiver		
SIMINOR	S433-4T/S433.4T SIMINOR 433-NLT2/433-NLT4	Need to activate the receiver		
SUPERLIFT		Need to activate the receiver		
SOMFY	TELIS 1/4 RTS	Need to activate the receiver		
	KEYTIS 2/ 4 NS,KEYGO 4 RTS,SOMFY			
SOMFY	433-NLT4 BEIGE,	Need to activate the receiver		
	SOMFY 433-NLT2 RTR, SOMFY TX2 433MHZ			
	4014 TX03-434-2, 4013 TX02-434-4, 4022			
SOMMER	TX03-434-2, 4026 TX03-868-2,	Need to activate the receiver		
<u> </u>	4020 TX03-868-4, 4025-TX02868.4011, 4010			
STAGNOLI	AV223	Need to activate the receiver		
TAU	250 SLIM RP,250 T4 RP	Remotely program function		
TELCOMA	FM402,FM402 E	Need to activate the receiver		
VDS	TRQ,ECO-R	Remotely program function		
V2	PHOENIX 433-868,TXC,TSC,TRC,HANDY	Remotely program function		
7	1 110EMA TOO 000, 1AO, 100, 110, 11AND 1	Trainiotory program fundation		